

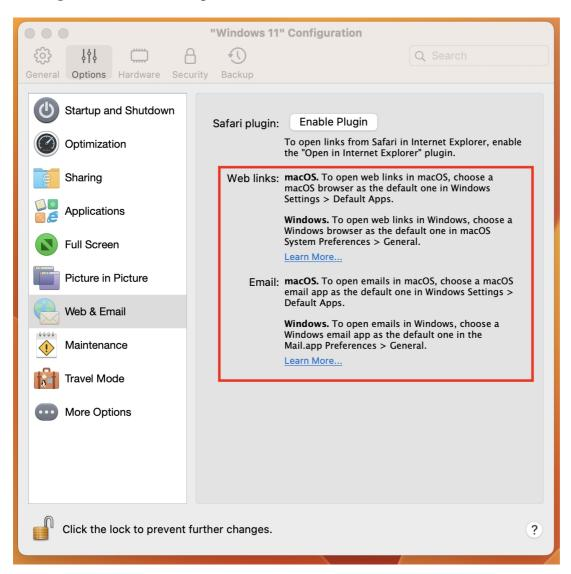
# How to open Web links & Emails in macOS or Windows with Parallels Desktop

- Parallels Desktop for Mac Pro Edition
- Parallels Desktop for Mac Business Edition
- Parallels Desktop for Mac Standard Edition

#### Information

Due to changes associated with the newer versions macOS, the option to select default location (Mac or Windows) to open web links and emails was removed from the virtual machine configuration, and the appropriate settings now need to be selected on macOS and Windows sides appropriately.

#### Starting with Parallels Desktop 16 and above



By default, clicking a link in Windows opens the default Windows application for that link type, and clicking a link in macOS opens the default macOS application.

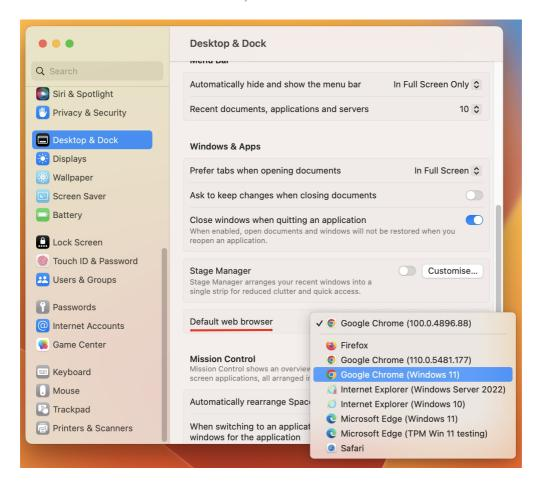
The same goes for emails: when you open an email in Windows, it opens in the default Windows email client, and when you open an email in macOS, it opens in the default macOS email application.

One can adjust this behavior in a number of ways.

### Set macOS to Always Open Links in Windows

To set all links that you click in macOS to always open in Windows, do the following:

- 1. In macOS, open System Settings > Desktop & Dock.
- 2. From the **Default web browser** menu, select a Windows browser:



Now if you click a link in macOS, it will open in the selected Windows browser.

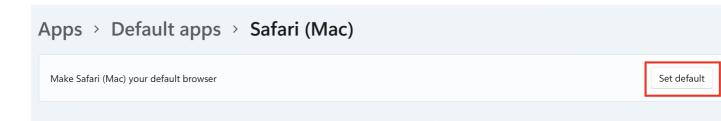
## **Set Windows to Always Open Links in macOS**

To set all links that you click in Windows to always open in macOS, do the following:

- 1. In Windows, click the **Start** button > **Settings** > **Apps** > **Default apps**.
- 2. In search bar type **Safari** or any macOS browser:



- 3. Click a macOS browser (**Safari**).
- 4. Click on **Set default** button.

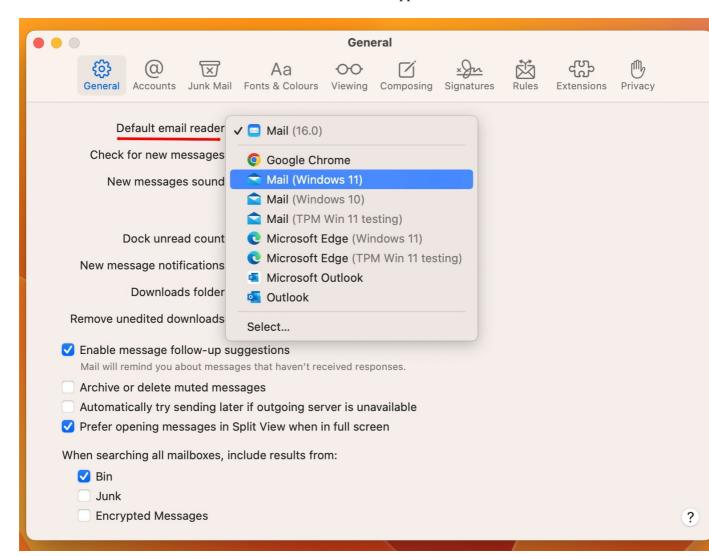


Now if you click a link in Windows, it will open in the selected macOS browser.

### **Set macOS to Always Open Emails in Windows**

To set all emails that you open in macOS to always open in Windows, do the following:

- 1. In macOS, open the Mail app **Preferences > General**.
- 2. From the **Default email reader** menu, select a Windows email application:

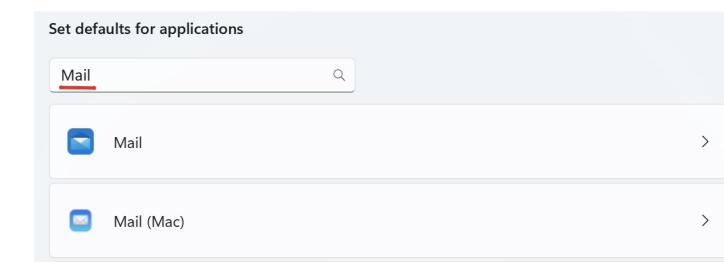


Now if you double-click an email in macOS, it will open in the selected Windows email app.

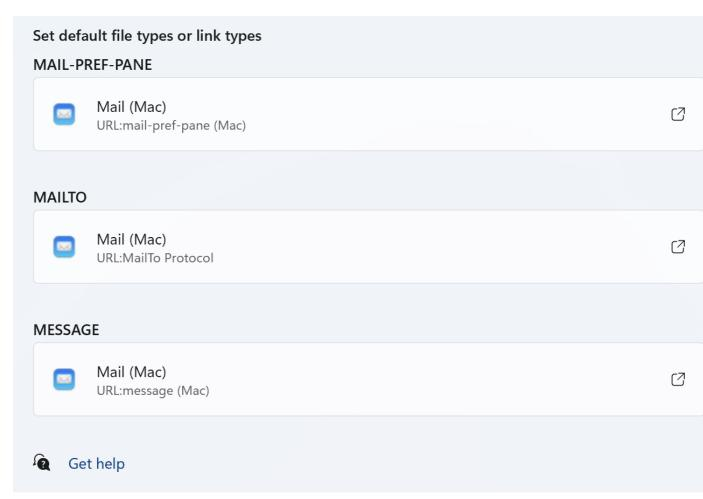
## **Set Windows to Always Open Emails in macOS**

To set all emails that you open in Windows to always open in macOS, do the following:

- 1. In Windows, click the **Start** button > **Settings** > **Apps** > **Default apps**.
- 2. In search bar type **Mail** or any macOS application for mail:



3. Set all options to a Mac's **Mail** application (or different application in macOS):



Now if you double-click an email in Windows, it will open in the selected macOS email app.

## **More Applications**

Previously it was possible to select location (Mac or Windows) for opening additional types of links: newsgroups (links in the news), FTP, RSS and Remote access (Telnet and Secure Shell) links. Now Windows applications that can open such links get reported to macOS, and it prompts you to open such links with these Windows applications.

Safari suggesting opening an RSS link using Outlook in Windows.
© 2024 Parallels International GmbH. All rights reserved. Parallels, the Parallels logo and Parallels Desktop are registered trademarks of Parallels International GmbH. All other product and company names and logos are the trademarks or registered trademarks of their respective owners.